Dual Head WF12.5x Operating Microscope For Orthopedics

Basic Information

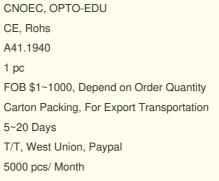
cnoec.com

- Place of Origin:
- Brand Name:
- Certification:
- Model Number:
- Minimum Order Quantity:
- Price:
- Packaging Details:
- Delivery Time:
- Payment Terms: T/T, W

Opto-Edu (Beijing) Co., Ltd.

China


Supply Ability:





Product Specification

• Main Usage:	Orthopedics, Hand, Chest, Burn And Plastic Surgery, Andrology, Genitourinary, Animal Anatomy
• 2 Heads 2 People:	Main Head Binocular, 45° Inclined, Interpupillary Distance 53~76mm
• Diopter:	Both Left & Right Eyetube Diopter Adjustable ±6D
• Eyepiece:	WF12.5x
• Zoom Body:	Motorized Continues Zoom 1:6, Parallel Light System
 Total Magnification: 	2x~30x
Highlight:	dual head operating microscope, operating microscope for orthopedics,



More Images



WF12.5x operating microscope

Product Description

Operating Microscope, Dual Head, For Orthopedics, Hand, Chest, Burn And Plastic Surgery, Andrology, Genitourinary, Animal Anatomy

A41.1940 Series Operating Microscopes, is advanced high quality series. It use fibre-optic cable for coaxial illumination, with 3 steps zoom body, has total magnification $2x \sim 30x$, featured with Motorized Focusing, it is widely used in hospital for

- Orthopedics, Hand, Chest, Burn And Plastic Surgery, Andrology, Genitourinary, Animal Anatomy and etc.
- --2 People 2 Binocular Head Same Magnification Same View Field --Manual 4 Steps Zoom Body 0.6x,1.0x, 1.0x, 1.6x, Parallel Light System
- --8 Directions Motorized Foot Switch Control Focusing Up/Down, X/Y Moving And Zoom In/Out
- --Four Feet With Locking Wheels, Max Extended Length 1250mm
- --Coaxial Illumination, Light Spot Dia.50mm, Max Brightness 100000 Lux

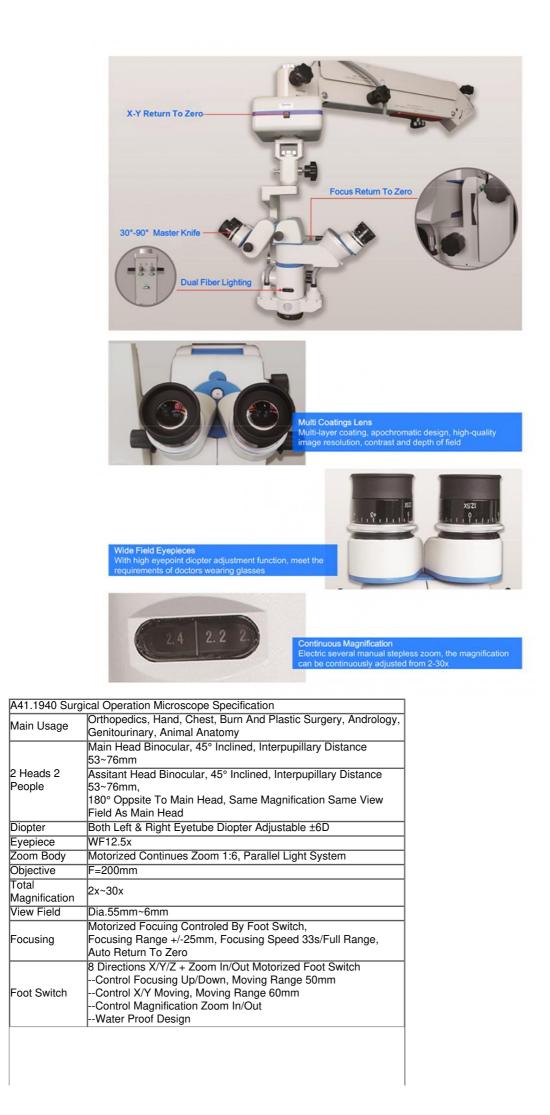


Tel:+8610 88696020 Fax:+8610 88696085

A41.1940

Operating Microscope, Dual Head, 2x~30x For Orthopedics, Hand, Chest, Burn And Plastic Surgery, Andrology, Genitourinary, Animal Anatomy





	Luxury Stand With Control Electrical Parts Buil	t-in	
o	Max Extended Length 1250mm		
Stand	Max Rotatable Angle Of Arm 0~300°		
	Distance Between Objective And Gound Surf 800mm~1250mm	ace	
	Coaxial Illumination, Light Spot Dia.50mm, Ma	v Brightnass	
Illumination	100000 Lux	x Brightness	
Weight	164Kgs		
	A52.1941 Objective A52.1941-1830	A55.1941	A55.1942
Optional Acc	essories	Cata. No,	
	F=175mm	A52.1941- 175	
F=250mm Objective F=300mm F=350mm Zoom F=180~300mm	F=250mm	A52.1941- 250	
	F=300mm	A52.1941- 300	
	F=350mm	A52.1941- 350	
	Zoom F=180~300mm	A52.1941- 1830	
Adaptar Be	Beamsplitter	A55.1941	
Adapter	C-Mount 0.3x For 1/3" Digital Camera	A55.1942	

F-1501 Wanda Plaza, No. 18 Shijingshan Road, Beijing 100043, China